The Evolution of Cataclysmic Variables

Christian Knigge University of Southampton

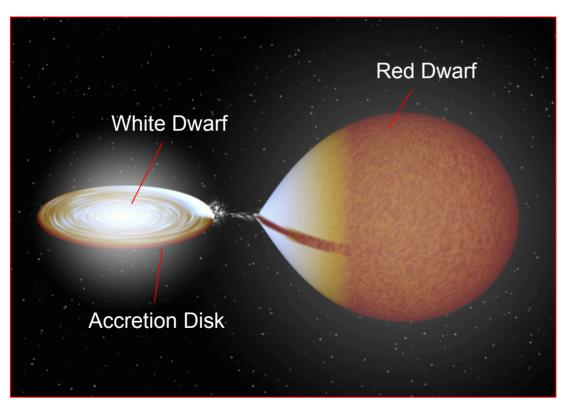
Key Collaborators:

Retha Pretorius(Southampton)Ulrich Kolb(Open University)Joe Patterson(Columbia)Isabelle Baraffe(Lyon)





Cataclysmic Variables

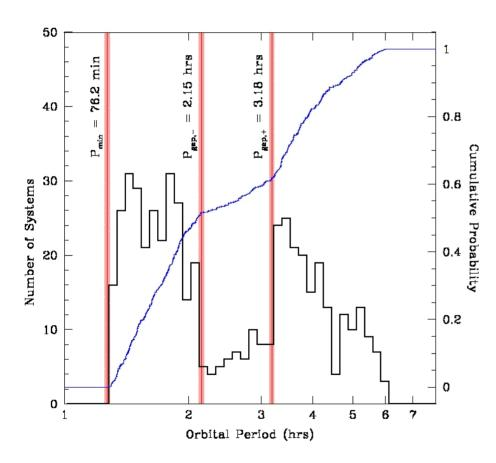


Credit: Rob Hynes

- White dwarf primary
- Main-sequence secondary
- Roche-lobe overflow
- Accretion usually via a disk
- 75 mins < P_orb < 6 hrs
- SNIa progenitors
- Mass transfer and evolution driven by angular momentum losses
- Evolution is (initially) from long to short periods



The Orbital Period Distribution and the Standard Model of CV Evolution



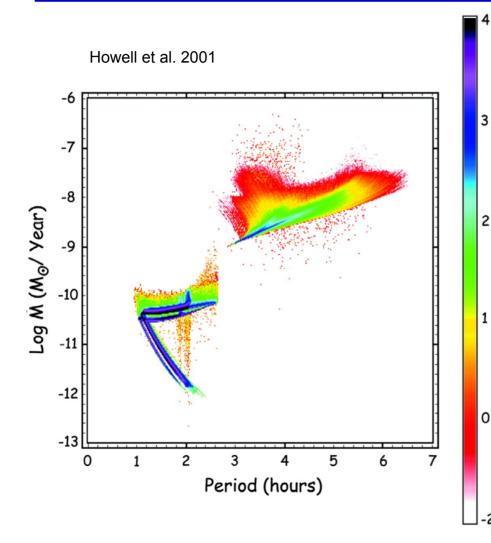
Knigge 2006

Clear "Period gap" between 2-3 hrs

- Corresponds to $M_2 \sim 0.2\text{-}0.3~M_{\odot}$ where donors become fully convective
- Suggests a change in the dominant angular momentum loss mechanism:
 - Above the gap:
 - Magnetic Braking
 - Fast ---> High Mdot
 - Below the gap:
 - Gravitational Radiation
 - Slow ---> Low Mdot
- Minimum period corresponds to donor becoming a brown dwarf-like object
 - beyond this, P_orb increases again
- This is the "standard model" of CV evolution



The Galactic CV Population According to the Standard Model

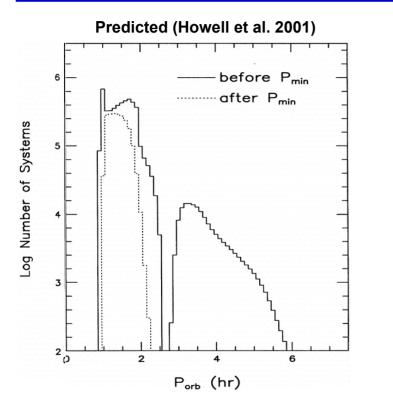


CV Population Synthesis

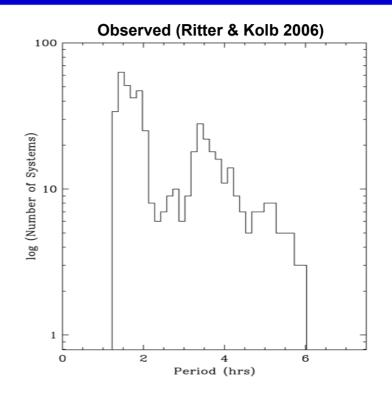
- Take a realistic population of MS-MS binaries
- Evolve through pre-CV phases
 - Evolve through CV phase
 - Predict properties of present day CV population
- Compare to observations



The Predicted Orbital Period Distribution



- 99% of all CVs should be below the gap
- 70% should already be "period bouncers"
- P_min = 65 mins

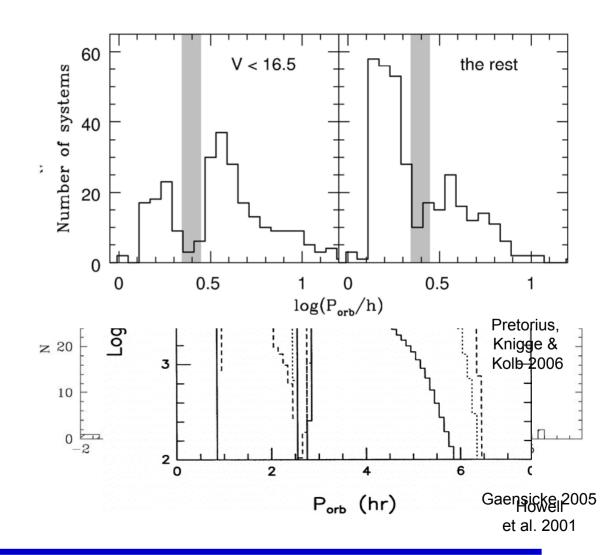


- 50% of known CVs are above the gap
- Almost no confirmed "period bouncers"
- P_min = 75 mins



So why is there even a debate? Selection Effects!

- A simple magnitude cut has a dramatic effect on the observed distribution
- Each CV discovery method suffers from distinct selection biases
- A get-out clause for the standard model?
- We must finally face up to the selection effect problem!





Dealing with Selection Effects: A Brute-Force Monte Carlo Approach

Pretorius, Knigge & Kolb 2006

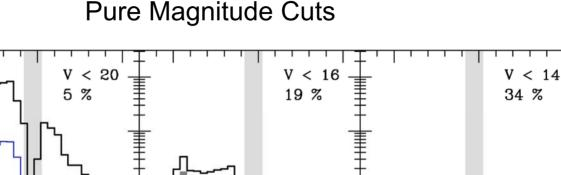
- Take the Galactic CV population predicted by a "standard-model" population synthesis calculation
- Create a simple, but realistic model of the Milky Way
- Distribute CVs appropriately within the model Galaxy
- Create a detailed model of the multi-component SED of each fake CV
 - WD (based on Townsley & Bildsten 2003)
 - Disk (Tylenda 1981)
 - Bright Spot (Blackbody)
 - Donor (Smith & Dhillon 1998, Knigge 2006)
- Work out extinction towards each fake CV
- Determine predicted fluxes/apparent magnitudes for each fake CV
- Apply *identical selection cuts* to the fake CVs as those affecting real sample(s)

• The resulting mock samples can be compared directly to the observed samples





Dealing with Selection Effects: An Example



Pretorius, Knigge & Kolb 2006

• Magnitude cuts have a strong effect on the observed P_orb distribution

0

- The brighter the cut, the higher the fraction of long-period CVs
- The "observed" fraction of ~50% corresponds to V_lim ~ 12

1

1

• But among all the CVs we know, only 12 are this bright -- all are long-period systems

0.5

 $\log(P_{orb}/h)$

0

1

0.5

Christian Knigge

10³

10²

101

100

0

0.5

systems

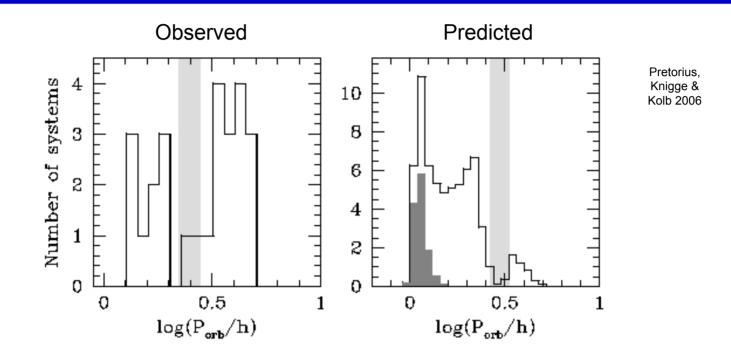
of

Number



1

Application to a Real Sample: CVs in the Palomar-Green Survey



Percentage of Long-Period CVs

- Predicted: 6.7% (2/27)
- Observed: 52% (14/27)

Percentage of Period Bouncers

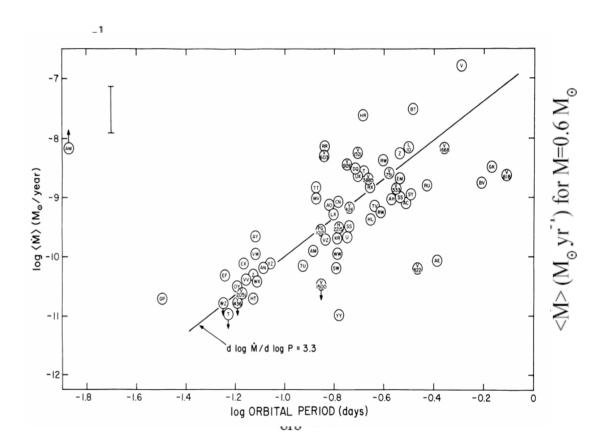
- Predicted: 19% (5/27)
- Observed: 0% (0/27)

The standard model is ruled out by the data!



Beyond the Standard Model

- Wanted: An empirical Mdot/Jdot prescription for CVs!
- Existing attempts: estimate Mdot(P_{orb}) from
 - accretion luminosity
 - WD temperature
- So what's the problem?

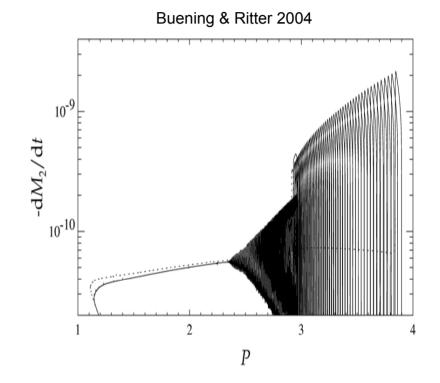


Townsley Patteriststeth 9289103



A Skeleton in the Closet?

- CVs may be subject to large masstransfer rate fluctuations on unobservably long time-scales
 - Time-scale: ~100,000 yrs
 - Many/most/all observed CVs may be in an unrepresentative "highstate"
 - Most observed properties are then <u>unreliable</u> as tracers of evolution
 - This would affect all existing comparisons of observed and predicted CV properties (including ours!)



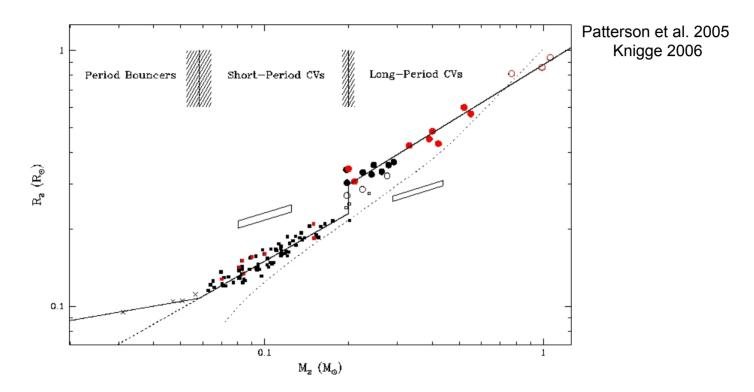


Towards A Truly Secular CV Evolution Track

- Is it even possible to construct a truly secular (longterm) CV evolution track empirically?
 - Yes, by focusing on the physical properties of the donor stars!
 - Mass loss drives CV donors slightly out of thermal equilibrium and makes them oversized compared to MS stars
 - Donors expand or contract on a thermal time-scale
 - Thermal-time scale ~ binary evolution time-scale
 - So donor properties should faithfully track the secular evolution



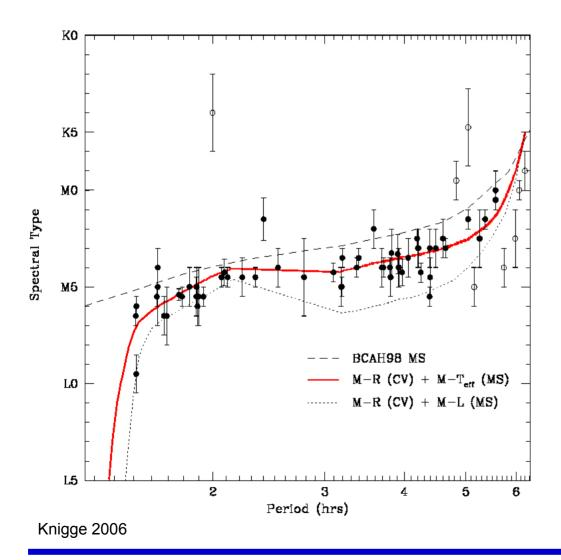
The Donor Mass-Radius Relation



- Constructed from observations of eclipsing and "superhumping" CVs
- Donors are significantly larger than MS both above and below the gap
- Clear discontinuity at M_2 = 0.20 M_sun, separating long- and short-period CVs!
 - Direct evidence for disrupted angular momentum loss!



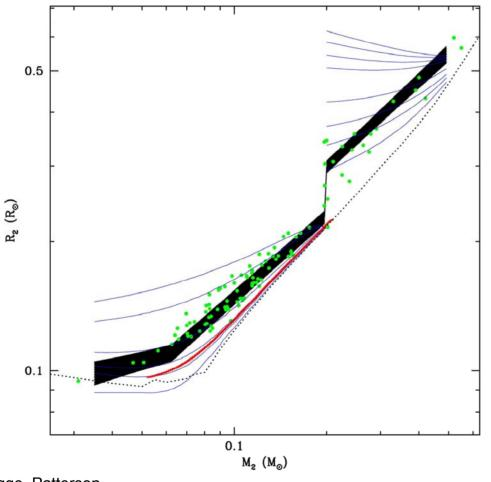
CV Donors vs Main Sequence Stars: Spectral Types



- CV donors have later SpTs than normal MS stars that are exactly consistent with their bigger-than-MS radii
- Confirms that donor radii are reliable
- Degree of radius expansion is a measure of Mdot
- Can use donor massradius relation to infer secular Mdot



Secular Mass Transfer Rates from Donor Radii

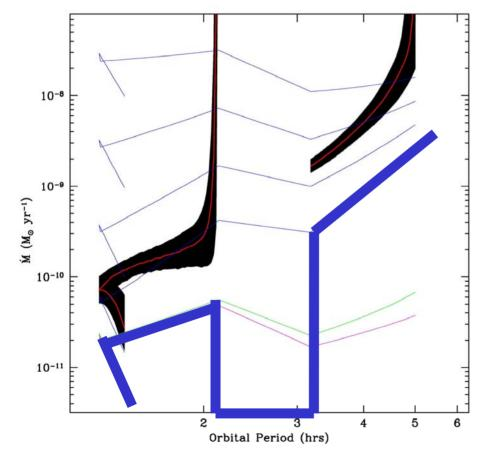


- Calculate a sequence of theoretical donor tracks, each at fixed Mdot
- Intersection of theoretical and observed track then provides an estimate of Mdot at that point

Knigge, Patterson & Baraffe 2007



Results: The Secular CV Evolution Track



Knigge, Patterson & Baraffe 2007

- Mass transfer rates are higher than "standard model" at all orbital periods, but especially below the gap
- Pure GR is insufficient to drive the mass transfer below the gap
- But clear evidence for AML "disruption" around the gap
- Perhaps not a total cessation of MB, but a reduction?
- May be associated with the donor's B-field switching modes as the radiative core is lost





Summary of Key Results

- Until recently, empirical tests of CV evolution scenarios have been plagued by severe selection effects
- We now have the tools to overcome this
 - Direct modelling of selection biases
 - Focus on donor properties
- Both methods agree that the standard model of CV evolution cannot be correct
- CV evolution is faster than predicted by the standard model, especially below the period gap
 - requires some form of AML in addition to GR below the gap





What Next?

- Construct a semi-empirical evolution scenario from donor properties
 - Is the resulting period distribution a better match to the observations?
- Wider implications
 - AML and MB are key to many other phases of binary (and single star!) evolution, including pre-CV phase
- Construct larger CV samples from deeper surveys with well-defined selection criteria!



IPHAS: An Hα Survey of the Northern Galactic Plane

Early Data Release

Point Source Hα Excess Catalogue

Both to be released in the next few weeks!

www.iphas.org

Drew et al. 2005; Witham, Knigge et al. 2005, 2007